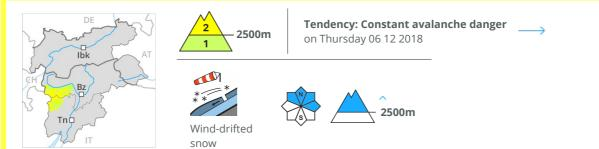


1	2	3	4	5
low	moderate	considerable	high	very high

Danger level	Characteristics	Recommendations for backcountry recreationists
5 very high	Disaster situation Numerous large and very large natural avalanches can be expected. These can reach roads and settlements in the valley.	You are advised not to engage in winter sports beyond open ski runs and trails.
4 high	Very critical avalanche situation Natural and often large avalanches are likely. Avalanches can easily be triggered on many steep slopes. Remote triggering is typical. Whumpf sounds and shooting cracks occur frequently.	Stay on moderately steep terrain. Heed runout zones of large avalanches. Unexperienced persons should remain on open ski runs and trails. Around 10 % of avalanche fatalities.
3 considerable	Critical avalanche situation Whumpf sounds and shooting cracks are typical. Avalanches can easily be triggered, particularly on steep slopes with the aspect and elevation indicated in the avalanche bulletin. Natural avalanches and remote triggering can occur.	The most critical situation for backcountry recreationists. Select best possible route and take action to reduce risks. Avoid very steep slopes with the aspect and elevation indicated in the avalanche bulletin. Unexperienced persons are advised to remain on open ski runs and trails. Around 50 % of avalanche fatalities.
2 moderate	Mostly favourable avalanche situation Warning signs can occur in isolated cases. Avalanches can be triggered in particular on very steep slopes with the aspect and elevation indicated in the avalanche bulletin. Large natural avalanches are unlikely.	Routes should be selected carefully, especially on slopes with the aspect and elevation indicated in the avalanche bulletin. Travel very steep slopes one person at a time. Pay attention to unfavourable snowpack structure (persistent weak layers, old snow problem). Around 30 % of avalanche fatalities.
1 Iow	Generally favourable avalanche situation No warning signs present. Avalanches can only be triggered in isolated cases, in particular on extremely steep slopes.	Travel extremely steep slopes one person at a time and be alert to the danger of falling. Around 5 % of avalanche fatalities.



Danger Level 2 - Moderate



Fresh wind slabs require caution.

The fresh wind slabs are lying on unfavourable layers. The avalanche prone locations are to be found in particular in northwest to north to southeast facing aspects above approximately 2500 m and at transitions from a shallow to a deep snowpack. Winter sport participants can release avalanches in isolated cases, including medium-sized ones. Apart from the danger of being buried, restraint should be exercised as well in view of the danger of avalanches sweeping people along and giving rise to falls. The Avalanche Warning Service currently has only a small amount of information that has been collected in the field, so that the avalanche danger should be investigated especially thoroughly in the relevant locality.

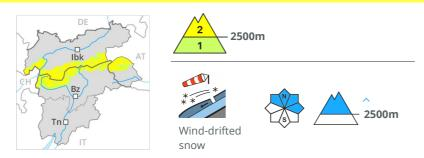
Snowpack

Fresh and older wind slabs are in many cases small and can only be released by large loads in most cases. The old snowpack will be quite well bonded.





Danger Level 2 - Moderate



Fresh wind slabs require caution.

The fresh wind slabs are lying on unfavourable layers. The avalanche prone locations are to be found in particular in northwest to north to southeast facing aspects above approximately 2500 m and at transitions from a shallow to a deep snowpack. Winter sport participants can release avalanches in isolated cases, including medium-sized ones. Apart from the danger of being buried, restraint should be exercised as well in view of the danger of avalanches sweeping people along and giving rise to falls. The Avalanche Warning Service currently has only a small amount of information that has been collected in the field, so that the avalanche danger should be investigated especially thoroughly in the relevant locality.

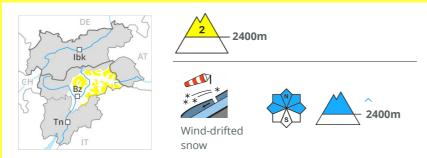
Snowpack

In particular in the northwest up to 30 cm of snow. fell above approximately 2000 m. The fresh snow and wind slabs are lying on top of a quite favourable old snowpack.





Danger Level 2 - Moderate



Below approximately 2500 m hardly any snow is lying.

The avalanche prone locations are to be found in particular in gullies and bowls in west to north to east facing aspects above approximately 2400 m. Even a small avalanche can sweep snow sport participants along and give rise to falls. The Avalanche Warning Service currently has only a small amount of information that has been collected in the field, so that the avalanche danger should be investigated especially thoroughly in the relevant locality.

Snowpack

Below approximately 2400 m a little snow is lying. The conditions are unfavourable for ski touring.

